

Prevalence of underweight: ARMM, 2008

FNRI

FOOD AND NUTRITION RESEARCH INSTITUTE

Provinces	Prevalence of Underweight	Prevalence Range	Rating
Basilan	35.3	Very High	
Tawi-Tawi	30.9	Very High	
Maguindanao	28.9	High	3.
Sulu	27.4	High	35
Lanao del Sur	27.1	High	45





Prevalence of underheight: ARMM, 2008

FNRI


FOOD AND NUTRITION RESEARCH INSTITUTE

Provinces	Prevalence of Underheight	Prevalence Range	Rating
Lanao del Sur	37.1	High	45
Basilan	34.2	High	
Maguindanao	33.8	High	
Sulu	32.8	High	
Tawi-Tawi	31.3	High	





Households usage of iodized salt: 2008



FNRI

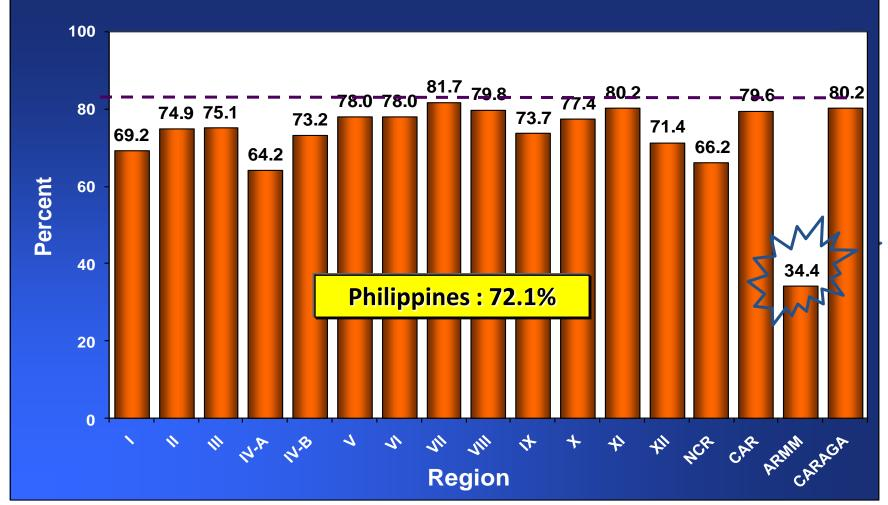
FOOD AND NUTRITION RESEARCH INSTITUTE

Name and Association of the Control	NE
2	
A Supplied	

REGION	PERCENTAGE
DAVAO	58.3
NORTHERN MINDANAO	52.0
SOCCSKSARGEN	46.9
CARAGA	41.1
ZAMBOANGA	
PENINSULA	25.1
ARMM	16.7

Operation Timbang (OPT): Children, 0 to 5 years old, by region: 2008







Operation Timbang (OPT), 2008



FNRI

FOOD AND NUTRITION RESEARCH INSTITUTE

DEPARTMENT OF SCIENCE AND TECHNOLOGY



ARMM

PROVINCE	PERCENTAGE
Lanao del Sur	39.8
Maguindanao	39.3
Tawi-tawi	37.8
Sulu	27.0
Basilan	10.3



Growth Monitoring, 2008



FNRI

FOOD AND NUTRITION RESEARCH INSTITUTE

DEPARTMENT OF SCIENCE AND TECHNOLOGY



ARMM

PROVINCE	PERCENTAGE
Tawi-tawi	37.0
Sulu	27.6
Lanao del Sur	25.1
Maguindanao	12.3
Basilan	6.3



Vitamin A Supplementation, 2008



FNRI

FOOD AND NUTRITION RESEARCH INSTITUTE

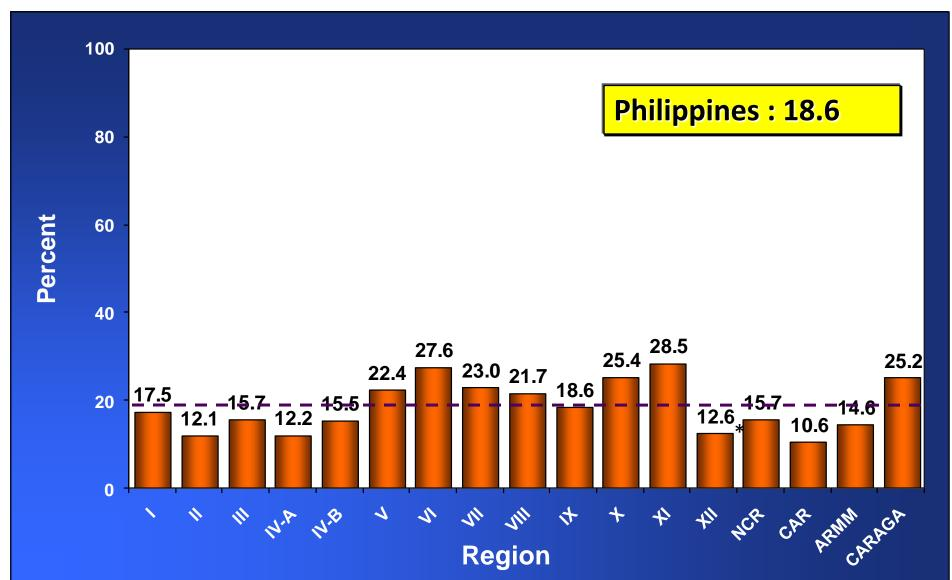
DEPARTMENT OF SCIENCE AND TECHNOLOGY



ARMM

PROVINCE	PERCENTAGE
Lanao del Sur	83.4
Maguindanao	60.7
Sulu	56.7
Basilan	50.5
Tawi-tawi	45.0

Supplementary Feeding: Children, 3 to 5 years old, by region: 2008





Supplementary feeding in ARMM, 2008



FNRI

FOOD AND NUTRITION RESEARCH INSTITUTE



PROVINCE	PERCENTAGE
Tawi-tawi	37.2
Sulu	26.7
Lanao del Sur	13.1
Basilan	9.7
Maguindanao	6.6



Participation in deworming of children, 1-5 years old, in ARMM: 2008

FNRI

FOOD AND NUTRITION RESEARCH INSTITUTE

PROVINCE	PERCENTAGE
Sulu	63.2
Lanao del Sur	56.0
Maguindanao	50.0
Tawi-tawi	37.9
Basilan	20.1



Iron supplementation by region, Pregnant women: 2008

